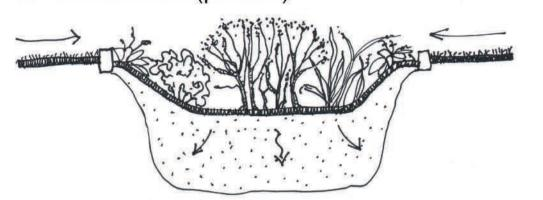
WHAT IS CONTOURING FOR RAIN? WHAT IS A SWALE?

Your garden features a 'dry creekbed' swale. This is an area that is lightly graded to infiltrate water and eliminate runoff from the landscape surface to

Over time, the plants may grow over the sides of the swale, but it will still

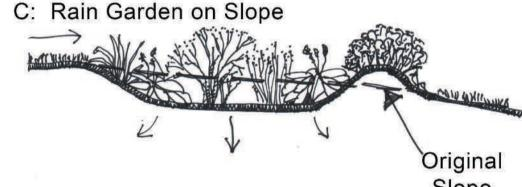
The purpose of a swale is to allow soil to cleanse water as it passes through as groundwater. Water allowed to run off our landscapes and down our streets to the ocean creates dirty outflows and polluted beaches. Healthy garden soil has the ability to filter, cleanse and purify land-based pollution.

A: Rain Garden (planted)



B: 'Dry Creekbed' (rocks and pebbles)







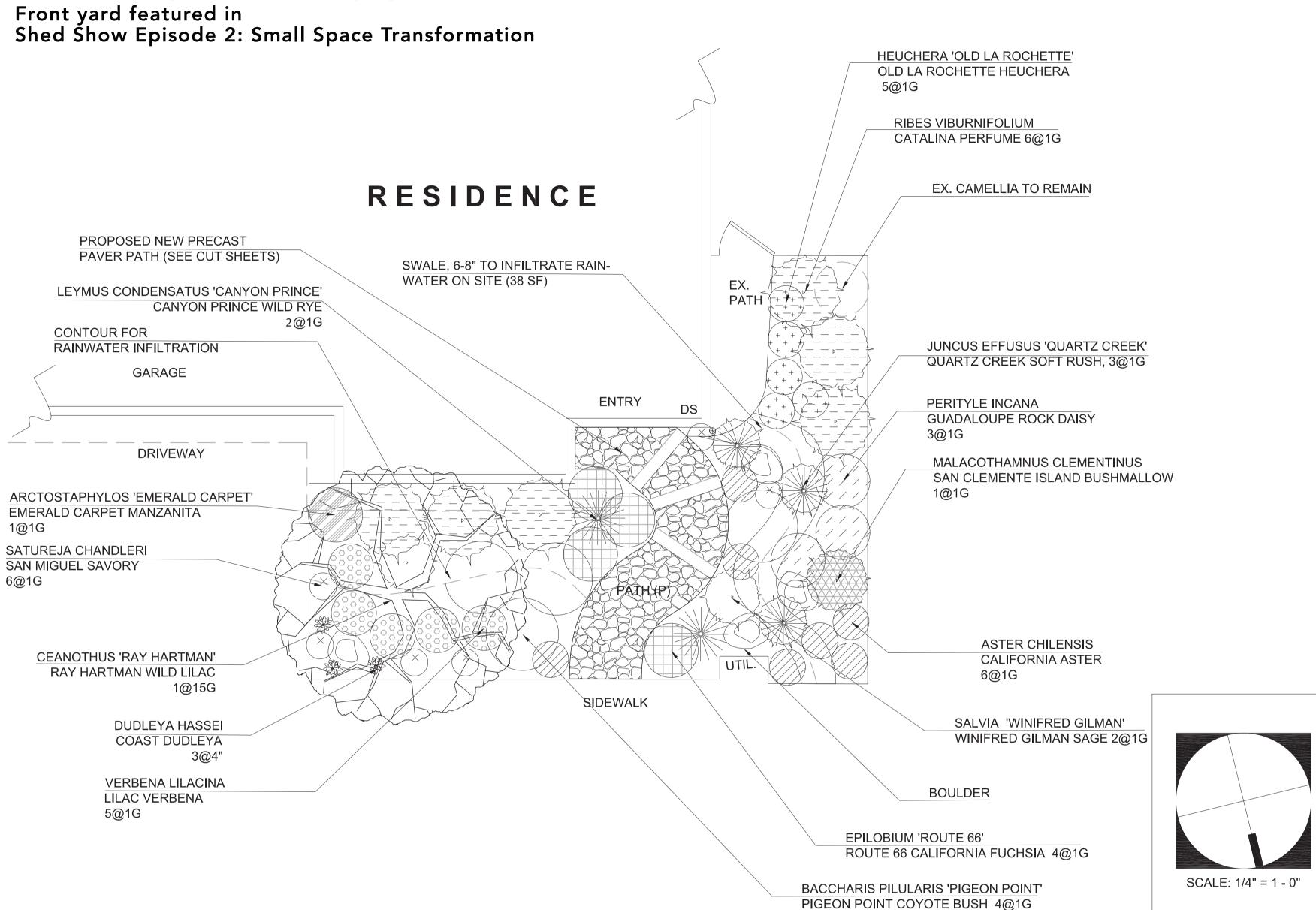
Swales and Rain Gardens are designed o infiltrate water within 48 hours or less. As your plants grow into their mature form the swale may not be as visible but will still function to infiltrate rain and eliminate runoff.

Swales are always designed to direct high stormwater flows toward existing

Plant List:

*Please note: If plants pictured are not available, a plant with similar size, growth habit and aesthetic character will be substituted.

PLANT LIST AND DESIGN





California Native Garden Congratulations! You are about to embark upon a fun, rewarding and ultimately important journey. The conversion of your lawn to a sustainable native garden. You are now part of a growing community of homeowners and garden-lovers returning a sense of place to the front and backyards of urban and suburban Southern California. Welcome home.

ADDING PERSONALITY TO YOUR GARDEN:

As Your Garden Grows...you will want to add personality and your own creative touch to your garden. Don't be afraid to experiment with containers, birdbaths, sculpture and other features to add your own unique touch to your garden. While the elements below are not included in your kit, they are all readily available throughout Southern California and beyond.





CONTAINERS **OUTDOOR ART**

Partner With Nature! Installing rain barrels or creating a swale in your garden stores rainwater for your native plants to use. Consider incorporating these elements of sustainability into your new





Landscape boulder in natural shades of tan, gray, taupe

Decorative Rain Barrel

Rain Chain

RAINWATER CAPTURE, RAIN CHAINS and SWALES



Arctostaphylos 'Emerald Carpet' Emerald Carpet Manzanita



eanothus 'Ray Hartman' y Hartman Wild Lilac ring flowering, nitrogen ng, butterfly host plant



Perityle incana Guadalupe island Rock Daisy



California Aster (Groundcover when not in flower, butterflies)



Salvia clevelandi Winifred Gilman Winifred Gilman Cleveland Sage (Hummingbirds, butterflies, fragrant, Spring/summer flowering

luncus sp

Jpright accent, filters

wale, assists infiltration



Leymus condensatus 'Canyon Prince' Canyon Prince Wild Rye (Ornamental grass)



Satureja chandleri

an Miguel Savory



Malacothamnus clementinus San Clemente Island Bushmallow



Ribes viburnifolium Catalina Perfume (Evergreen shrub)



Epilobium 'Route 66'

California Fuchsia

ilac Verbena



Verbena lilacina



Baccharis pilularis 'Pigeon Point' Pigeon Point Coyote Bush (Groundcover)



JODIE COOK

Heuchera 'Old La Rochette' Old La Rochette Coral Bells

